

FLORIDA EDUCATION FINANCE PROGRAM (FEFP) FUNDING

Charter School Conference

October 2021



Topics

- General FEFP Overview
- Full-time Equivalent (FTE) Student Membership Survey Overview
- FTE Recalibration
- Components of the FEFP
- Charter Revenue Worksheet
- Class Size Reduction
- Charter School Administrative Fee
- New Topics for 2021-22



Florida Education Finance Program

- Primary mechanism for funding operating costs of Florida school districts
- Established by the Florida Legislature in 1973
- Calculated five times per year based on FTE
- Distribution of funds to school districts is based on the FEFP
- Funded through both state and local revenue sources



Minimum Hourly Requirement

Section 1011.60(2), F.S., requires 180-day term or hourly equivalent. The hourly requirements are specified in rule 6A-1.045111, FAC.

- 720 Hours of Instructional Time for Prekindergarten through Grade 3 Students (180 days x 4 hours per day)
- 900 Hours of Instructional Time for Grades 4-12
 Students (180 days x 5 hours per day)



FTE Eligibility

Each PK-12 student must meet the membership requirement to **be eligible to be reported** and the attendance requirement to **be eligible for funding.**

Meeting the membership requirement means that:

- The student is officially assigned to a course or program by a school or district.
- The school captures the student course schedule for each student on the membership roll during survey week on date certain.
- Each student must be in attendance one of the five days of survey week or one of the six days prior to survey week in which school was in session.

Date Certain is always the Friday of survey week.



FTE Surveys

- Survey Period 1 (July) is from the beginning of the fiscal year (July 1) to the beginning of the defined 180-day school year.
- Survey Period 2 (October) is the first 90 days of the 180-day school year.
- Survey Period 3 (February) is the second 90 days of the 180-day school year.
- Survey Period 4 (June) is the period from the end of the 180 day school year to the end of the fiscal year (June 30).

All FTE reporting deadlines can be viewed at:

http://www.fldoe.org/core/fileparse.php/7574/urlt/2122-surveydates.pdf

The FEFP is calculated by the legislature and recalculated four times each year using projected and reported FTE as reported during the FTE surveys.

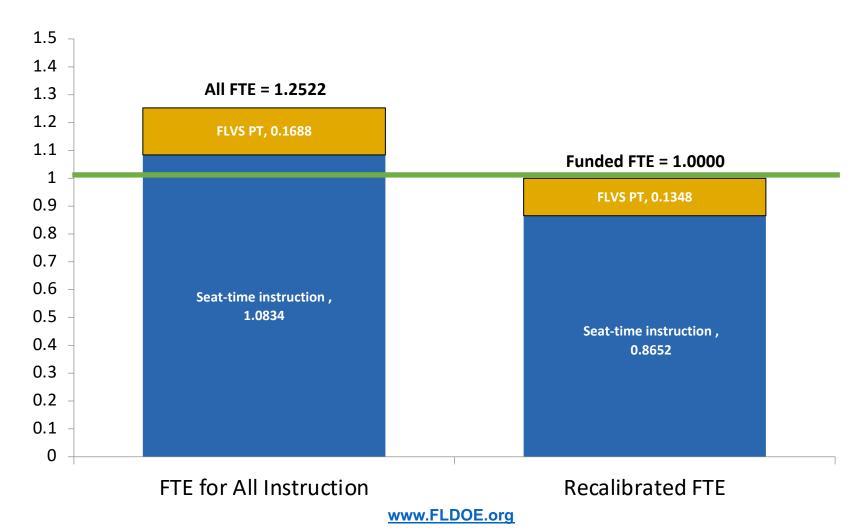


Recalibration to 1.0

- A student may not earn more than 1 FTE (except DJJ students, who are served during the summer).
- School districts report all FTE regardless of the 1.0 FTE cap.
- DOE recalibrates FTE to 1.0.
 - DOE recalibrates FTE to 0.5 if a student has enrollment in only one survey (Survey 2 or Survey 3).
- FTE recalibration is annualized (Surveys 1, 2, 3, 4).
- The 1.0 FTE cap includes:
 - All FTE for instruction provided by the district of enrollment.
 - All dual enrollment FTE.
 - All FTE for instruction provided by other school districts, including Florida Virtual School.



Recalibration to 1.0



© 2019, Florida Department of Education. All Rights Reserved.



FEFP Calculations

The FEFP is calculated five times each year.

<u>First Calculation (May)</u> - Completed by the Florida Legislature using projected FTE for all surveys. Used to establish WFTE caps.

Second Calculation (July) - Uses projected FTE from all surveys, includes certified school taxable values for school districts.



FEFP Calculations

Third Calculation (December/January) – First calculation of the year to include actual FTE. Uses actual FTE for October and projected FTE for February.

Fourth Calculation (April/May) –Uses actual FTE for October and February.

Fifth/Final Calculation (September/October)



2021-22 Program Cost Factors

Basic Programs	Grade Levels	Cost Factor		
101	K-3	1.126		
102	4-8	1.000		
103	9-12	1.010		
ESE Programs	Grade Levels	Cost Factor		
111	K-3	1.126		
112	4-8	1.000		
113	9-12	1.010		
254	K-12	3.648		
255	K-12	5.340		
ESOL (ELL)	Grade Levels	Cost Factor		
130	K-12	1.199		
Career Education	Grade Levels	Cost Factor		
300	9-12	1.010		



Base Funding Calculation

FTE

Full-Time Equivalent Student

PCF

Program Cost Factor

_

WFTE

Weighted Full Time Equivalent Student

X

BSA

Base Student Allocation 2021-22 = \$4,372.91

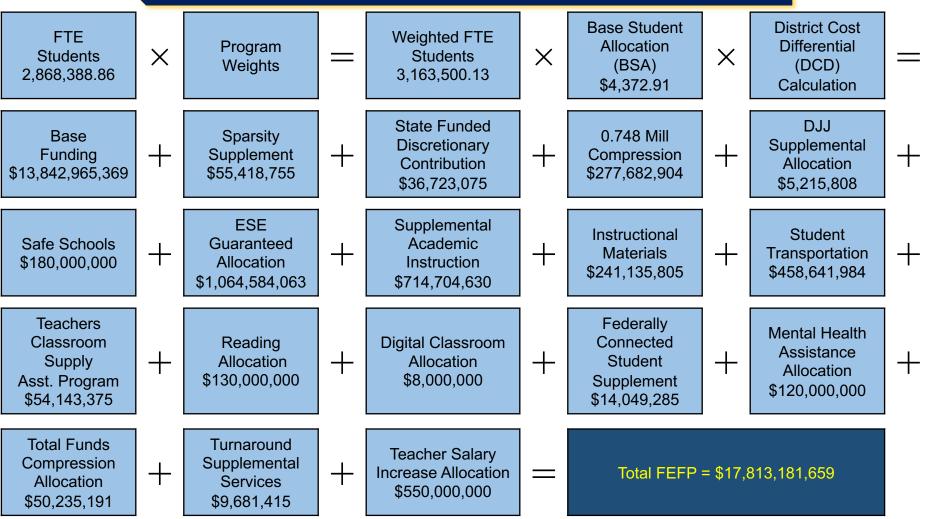
X

District Cost Differential

BASE FUNDING

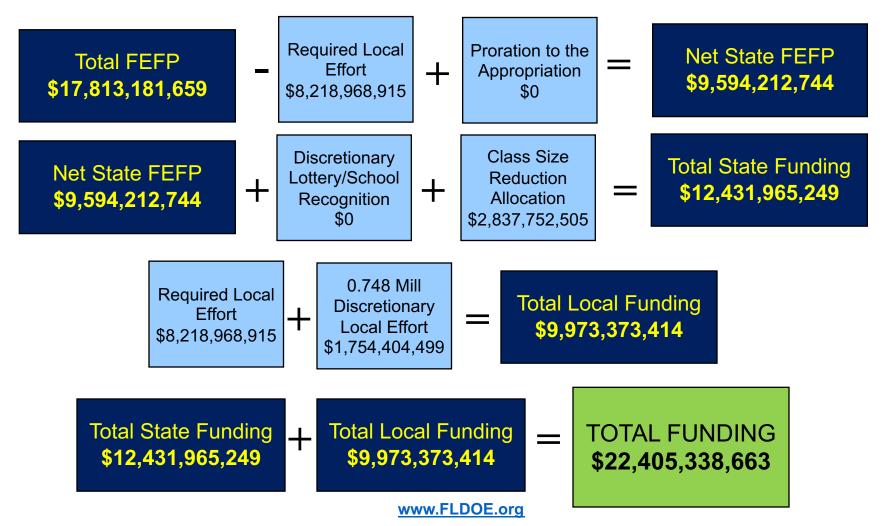


2021-22 FEFP Second Calculation





2021-22 FEFP Second Calculation



© 2019, Florida Department of Education. All Rights Reserved.



ESE Guaranteed Allocation

Historically, the FEFP has included cost factors for Exceptional Student Education matrix levels 251, 252 and 253. During the 2000 legislative session, the additional funding generated for special services was combined into one fund, the ESE Guaranteed Allocation. Each district now receives an amount calculated in the FEFP, initially calculated in the FEFP Conference Report and recalculated in the FEFP Third Calculation.

- Gives districts more flexibility in allocating funds for students.
- Reduces workload districts are no longer required to complete matrices for these students.

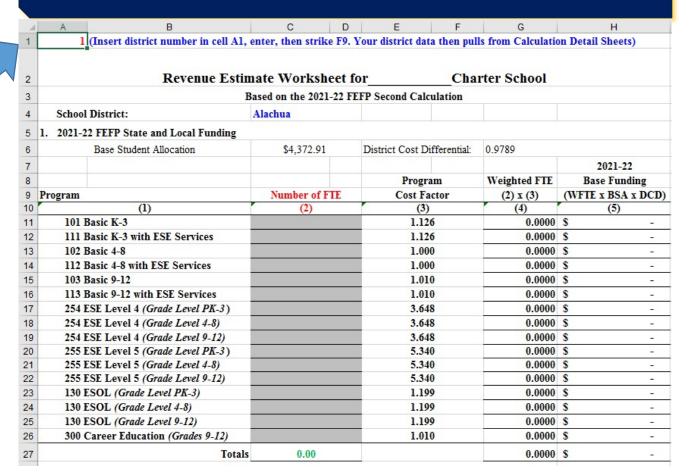


Virtual Charter Schools

Charter schools may offer virtual instruction to K-12 students under s. 1002.33, F.S.

- All FTE must be reported on a successfully completed credit basis and is limited to 1.0 unweighted FTE per student.
- 1.0 unweighted FTE shall consist of six full credit completions or the prescribed level of content that counts toward promotion to the next grade level.
- Credit completions may be a combination of full-credit courses and half-credit courses.





The Charter Revenue Worksheet can be found here:

https://www.fldoe.org/finance/fl-edu-finance-program-fefp/charter-school-revenue-estimate-worksh.stml



4	A B	C D	E	F	G		Н
29	Additional FTE (a)	Charter schools should com Please note that "Number of in these courses or	Base	2021-22 Base Funding (WFTE x BSA x DCD)			
30	Advanced Placement					\$	102
31	International Baccalaureate					S	-
32	Advanced International Certificate					S	10
33	Industry Certified Career Education					s	122
34	Early High School Graduation					s	2 <u>/2</u> -
35	Small District ESE Supplement					s	122
36	Dual Enrollment		No.			s	22
37		Total Additional FT	E 0.0000	Addition	nal Base Funds	s	772
38	Total	Funded Weighted FTI	0.0000	Total Base Funding		\$	102
39	2. ESE Guaranteed Allocation:	FTE	Grade Level	Matrix Level	Guarantee Pe	er	
40			PK-3	251	\$ 975	5 \$	
41	Additional Funding from the ESE		PK-3	252	\$ 3,14		(i-)
42	Guaranteed Allocation. Enter the FTE		PK-3	253	\$ 6,422		22
43	from 111,112 and 113 by grade and		4-8	251	\$ 1,093		155
44	matrix level. Students who do not have a		4-8	252	\$ 3,26	-	-
45	matrix level should be considered 251.		4-8	253	\$ 6,54		-
46	This total should equal all FTE from		9-12	251	\$ 778	-	-
47	programs 111, 112 and 113 above.		9-12	252	\$ 2,950		1 5123
48			9-12	253	\$ 6,22	5 \$	-
49	Total FTE with ESE Services	0.00		Tota	l ESE Guarante	e \$	-



4	Α		В	С	D	E	F	G	Н
		1 11 77				1 11 647 1			erre let la
32		share.	nweighted FTE (UFTE) total Charter School UFTE:	0.00	in Section .	District's To		29,109.46	IE to obtain school's
	CITE	Jimi C.	Charter School Cl 12.	0.00	•	District 5 To	=	0.0000%	
31		school's W	eighted FTE (WFTE) total of Charter School WFTE	computed in	n Section 1,	, cell E37 above District's Tota		trict's total WF 31,545.84 0.0000%	TE to obtain school's
4.	Supple	emental Aca	ndemic Instruction (UFTE s	hare)	(b)	8,252,227	x	0.0000%	s -
5.			lage Compression Allocatio	-	(-)				
5. Discretionary Millage Compression Allocation .748 Mills (UFTE share)			(b)	4,210,392	x	0.0000%	\$ -		
6. Digital Classrooms Allocation (UFTE share)			(b)(d)	107,238	x	0.0000%	\$ -		
7. Safe Schools Allocation (UFTE share)			(b)	2,371,338	x	0.0000%	\$ -		
8.	Instru	ctional Mat	erials Allocation (UFTE sha	re)	(b)	2,424,888	x	0.0000%	\$ -
Dual Enrollment Instructional Materials Allocation			(e)				ine ko		
	ESE .	Application	s Allocation:						
	Cha	arter schools	should contact their school	district spon	sor regardin	g eligibility and d	istribution	of ESE Application	ons funds.
9.	Mental	Health Ass	sistance Allocation (UFTE sl	nare)	(b)	1,242,706	x	0.0000%	\$ -
10. Total Funds Compression Allocation (UFTE share)			(b)	371,098	x	0.0000%	\$ -		
11. Sparsity Supplement (WFTE share)		(c)	0	x	0.0000%	\$ -			
12	2. Readi	ng Allocatio	on (WFTE share)		(c)	1,300,120	x	0.0000%	\$ -
13	3. Discre	etionary Lo	cal Effort (WFTE share)		(c)	13,966,685	X	0.0000%	\$ -
14	4. Prorat	tion to Fun	ds Available (WFTE share)		(c)	0	x	0.0000%	\$ -
			crease Allocation		(f)	5,365,183	x	0.0000%	

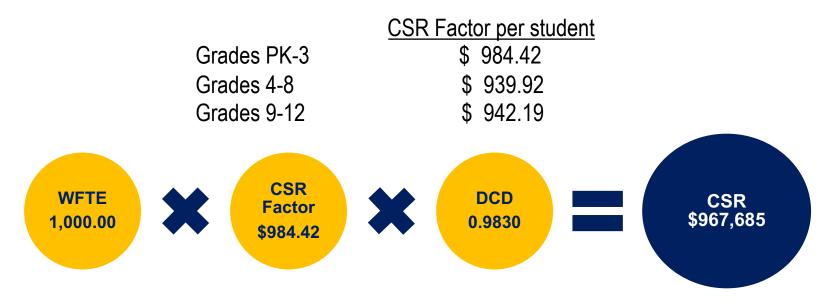


	A	В	С	D	E	F	G	Н	
72	16. Class	Size Reduction Funds:							
73	Wei	ighted FTE (not including Add-On)	X DCD	X	Allocation fact	tors			
74	PK - 3	0.0000	0.9789		984.42	984.42 = 0			
75	4-8	0.0000	0.9789		939.92 =		0		
76	9-12	0.0000	0.9789		942.19 =		0		
77	Total *	otal * 0.0000 Total Class Size Reduction Funds				duction Funds	s	-	
78		(*Total FTE should equal total in Sec	ction 1, column (4,	and s	hould not include	e any additio	nal FTE from Se	ection 1.)	
79	17. Studen	nt Transportation		(g)					
80	E	nter All Adjusted Fundable Riders			x		411	S	-
81		Enter All Adjusted ESE Riders				x	1,468	\$	-
82	10 F.d								
	16. redera	illy Connected Student Supplement		(h)					
		illy Connected Student Supplement Impact Aid Student Type	Number of Stu	(h)	Exempt Pr		Impact Aid Student Allocation	Total	
83		•			_		Student	Total \$	
83] Milita	Impact Aid Student Type			_	tion	Student Allocation		
83 84 85] Milita Civili	Impact Aid Student Type ary and Indian Lands			_	\$0.00	Student Allocation \$0.00	\$	-
83 84] Milita Civili	Impact Aid Student Type ary and Indian Lands ans on Federal Lands			_	\$0.00	Student Allocation \$0.00 \$0.00	\$	-
83 84 85 86 87	Milita Civili Stude	Impact Aid Student Type nry and Indian Lands ans on Federal Lands ents with Disabilities	Number of Stu		_	\$0.00	Student Allocation \$0.00 \$0.00	\$ \$ \$	-
83 84 85 86 87	Militz Civili Stude	Impact Aid Student Type ary and Indian Lands ans on Federal Lands ents with Disabilities Total	Number of Stu	dents	_	\$0.00	Student Allocation \$0.00 \$0.00	\$ \$ \$	-



Class Size Reduction Allocation

- Class Size funds are provided to meet the constitutional requirement that the class sizes for grades PK-3, 4-8, and 9-12 must be no greater than 18, 22 and 25 students, respectively, for core-curricula courses.
- The following funds are provided (per WFTE):





Class Size Reduction Compliance

Class Size Compliance

- Measured at the school-wide average for charter schools.
- Measures class size for core courses only.
- Excludes virtual and blended learning courses.
- Class size funding adjustments are made for each student that causes the classroom or school-wide average to exceed the class size maximums.
- Funding adjustments for charter schools, district-operated schools of choice and traditional public schools are made independent of each other.
- Section 1003.03(3), F.S., provides acceptable methods for meeting class size requirements.

Memorandums

School Class Sizes, Process and Time Line for Appeals

Calculations of Reductions to Class Size Operating Funds (Prior to Appeals)

Class Size Categorical
Allocation, Recommendation
for an Alternate Reduction

Class Size Operating
Categorical Reallocation and
Restoration Calculations



Class Size Reduction Compliance

- Initial Class Size reduction
 - Class Size Reduction categorical funding amount for each FTE student over the cap.
 - 100% Base Student Allocation (\$4,372.91) multiplied by the district cost differential for each FTE student over the cap.
- Commissioner may recommend an alternate reduction amount by February 15, subject to approval by the Legislative Budget Commission, for following reasons:
 - Extreme emergency
 - District unable to meet requirements despite appropriate effort to do so
 - Appeals process



Class Size Funding Adjustments

- Reallocation to charter schools in compliance
 - Up to 5% of the Base Student Allocation multiplied by the charter school's total number of students
 - Not to exceed 25% of total charter school funds reduced
- Restoration to charter schools not in compliance that submit a compliance plan by February 1.
 - Balance of funds remaining, which is 75% of the calculated reduction.
- The Commissioner is authorized to withhold the distribution of the class size categorical allocation to ensure the availability of sufficient undistributed funds to support the implementation of the calculated reduction.



Administrative Fee

Administrative Fee

Authority: s.1002.33(20), F.S.



School district must provide certain services to charter schools in exchange for withholding an administrative fee:

- Contract management
- FTE and data reporting
- ESE administration
- Test administration
- Information services
- Other services related to the federal lunch program



Administrative Fee

Administrative Fee Calculation

Authority: s.1002.33(20), s. 1002.33(17) F.S.



Total fee shall be calculated based upon up to 5 percent of the available funds listed below, except for when 75% or more of the students enrolled in the charter school are exceptional students as defined in 1003.01(3), F.S. in which case 5% of those available funds shall be calculated based on unweighted FTE:

- FEFP, state and local
- District Discretionary Lottery
- Discretionary Millage
- Class Size Reduction (Categorical)

A sponsor may withhold only up to 5 percent for charter schools with an enrollment up to and including 250 students, or 500 students for charter schools that meet the requirements in s. 1002.33(20)2.a.(II), F.S.

^{*}For **high-performance** charter schools, a sponsor may withhold a total administrative fee of up to 2% for enrollment up to and including 250 students per school.

Administrative Fee

Administrative Fee Calculation

Authority: s.1002.33(20), s. 1002.33(17) F.S.



Example: A charter school has 475 students, of which more than 75% are ESE.

		3 (2 1/10 (2 1 1 1	
90	S	5,863,500	
91 20. Funding for the purpose of calculating the administrative fee for ESE charter schools.	(j)		
92 If you have more than a 75% ESE student population, please place a 1 in the following box:	1	S	2,351,146

Since the school has more than 75% ESE students, a 1 is placed in the Excel cell to help calculate the 5% administrative fee, which can only be withheld for up to and including 250 students.

Therefore, the amount that the 5% administrative fee should be based on is calculated as follows:

$$250$$
 \$2,351,146 x $\frac{250}{475}$ = \$1,237,445.26

The 5% administrative fee is then calculated on this amount:

$$1,237,445.26 \times 0.05 = 61,872.26$$



2021-22 Changes

- The BSA was increased by \$53.42.
- An additional \$50 million was allocated for the Teacher Salary Increase Allocation, for a total of \$550 million.
- The Mental Health Assistance Allocation was increased by \$20 million, for a total of \$120 million.
- Reserve funding in the amount of \$464.3 million is available to be used in the event of a proration.



Useful Tools

- Charter School Revenue Estimating Worksheet <u>https://www.fldoe.org/finance/fl-edu-finance-program-fefp/charter-school-revenue-estimate-worksh.stml</u>
- FEFP Calculations https://www.fldoe.org/finance/fl-edu-finance-program-fefp-edu-finance-program-fefp-calculatio.stml
- FTE General Instructions https://www.fldoe.org/finance/fl-edu-finance-program-fefp/fte-info/index.stml
- FTE and Transportation Reporting Deadlines
 http://www.fldoe.org/core/fileparse.php/7574/urlt/2122-surveydates.pdf
- Financial and Program Cost Accounting and Reporting for Florida Schools (Red Book) https://www.fldoe.org/finance/fl-edu-finance-program-fefp/financial-program-cost-accounting-repo.stml
- Class Size http://www.fldoe.org/classsize/



Contact Information

Office of Funding and Financial Reporting (850) 245-0405 http://www.fldoe.org/fefp/

- James Andrews, Office of Funding and Financial Reporting james.andrews@fldoe.org
- Josh Bemis, Office of Funding and Financial Reporting josh.bemis@fldoe.org
- Mark Eggers, Assistant Deputy Commissioner
 mark.eggers@fldoe.org



www.FLDOE.org

